
COLLECTION 2020-2024

nelux hong kong international,ltd





COMMERCIAL & RESIDENTIAL TRACK SPOT LIGHT

ARCHITECTURAL LIGHTING

TRACK SPOT LIGHT

www.nelux.com.hk

nelux (HK) international, ltd

PROFILE

QUALITY

Nelux Hong Kong International, Itd located in Tuen Mun Industrial area in Hong Kong, with a convenient location in Asia to export all over the world.

Since founded in 2010, we have been focusing on designing, and producing architectural lighting products. We work with first-class led technology and craft.working with the best equipment in the market providing high quality products and good service to our customers.

Nelux is committed to the developing, production and distribution of led lighting products with the best quality in accessories, assembling and finishing products. At present to determine the quality of our products we have mastered the leading core technology, which makes our products reachthe international advance levels. Main and basic parameters in our led lights: Chips, Optical, Reflectors, and Thermal Management.

Chips, using the top brands in the market we can achieve the best quality of our products. Optical, the suitable reflectors or lens is a fundamental part of our products, making the illuminated objects get their right texture and value.

Reflectors, nelux install the precision reflectors for each model, to make beam angle accurate, and getting a uniformity in lighting distribution. Working with spot, medium and flood beam angle with a wide range of degrees according to customer needs.

Thermal Management, not only the life of the light source is decided but its own quality, but also affects the lighting fixture quality. The life of LED is related c Nelux Hong Kong International, ltd located in Tuen Mun Industrial area in Hong Kong, with a convenient location in Asia to export all over the world.

ABOUT US



The Nelux Hong Kong International, Itd is a design, research, development, distribution, production, sales and service company in one of the integrated Smart Home and LED lighting enterprises.

Nelux architectural lighting, since the establishment of the company, maintains a highspeed growth, and gradually becomes the leading enterprise in the LED lighting industry. In Hong Kong, Nelux architectural lighting has two bases our head office in Wanchai and our assembling workhouse in Tuen Mun. In the worldwide, 95% of our products to the export, sold to over 15 countries around world. We also sets up a wide range of agents, marketing, after-sales networks across the world. Such as Europe, South America, The Middle East, and Hong Kong.

Through the years cautious and conscientious work, our linear products and lighting project has built a great reputation in the customer's local markets.

The different LED series we introduce in this catalog is not only the realization of the traditional energy-saving lighting, but also it embodies the concept of innovation, unique design style and customer exclusive customization. Once introduced, it has been unanimously praised and trusted by the users at home and abroad.

Rely on many years of unremitting efforts, continuous development ,based on advanced management mechanism, strong R & D strength,complete marketing network and sound service system. Our products and Onestop overall lighting customized solutions (scheme design + customization products+

intelligent control system + installation service) are the first choice of many illuminating Engineering contractors and lighting interior design companies.

Our products are widely used in high-grade hotels, high- end commercial real estate, office, industrial and numerous of civilian areas. fully meet the market demand of high-end lighting. Finally in September 2018, our company show up in the lead trend of the industry development and launch new products you can see in this new catalog. This series highlights the simplicity, fashion, beautiful design style, elaborates the perfect combination of light and beauty once again.

All the time always stuck to business philosophy of "Adherence to Commitment, Prompt and High efficient, Harmony and Mutual win". The company's brand concept of "Creating value for you" also has been deeply rooted in our client's mind.

We always adhere to the values of focusing on customer's demands, sincerity-oriented, and trust-based. Humanistic management is our mile stone of enterprise development.

We are focus on every product, every lighting project, and strive to provide competitive products, services and high effective one-stop-shop solutions for the enterprise customers and consumers.

Thank you for your continued support! Welcome to contact us!

Nelux Hong Kong International, ltd



ARCHITECTURAL LIGHTING

LED LINEAR LIGHT COLLECTION

LED LINEAR LIGHT PROFILES PAGES........6-38
LED LINEAR LIGHT TRACKS PAGES.......39-47

LED TRACK SPOT LIGHT PAGES.......48-58

MINI SPOTLIGHT PAGES.......59-62

MINI COMBI AND COMBI PAGES.......63-67

DECORATIVE LAMPS PAGES.......68-74

CEILING SURFACE PAGES.......75-83

BED LIGHT PAGES.......84-89

SHOWCASE ILLUMINATION PAGES.......90-94

CEILING RECESSED PAGES.......95-98

DOWNLIGHT PAGES......99-104

SPOT LIGHT PAGES......105-113

WALL WASJER DOWNLIGHT PAGES......114-116

INLINE PAGES......117-121

IP54 AND IP65 DOWNLIGHT PAGES......122-126

GRILLE LIGHT / CARDAN PAGES.......127-131

COMMERCIAL AND RESIDENTIAL OUTDOOR LIGHTING

INGROUND PAGES.......132-141

WALL RECESSED PAGES......142-147

LED PROJECTOR PAGES.......148-154

SPIKE SPOTLIGHT PAGES.......155-165

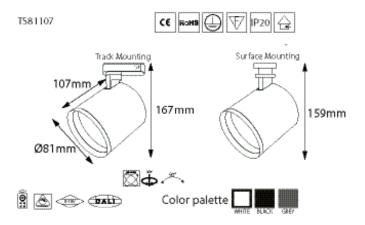
Our track spotlights are made from Aluminium Die-casting, electrostatic powder coating. Gear box are made from aluminium or aluminium Die-casting.

Reflectors made from Aluminium anodized specular silver.

Brand of Chip CREE and other brands like Citizen and Bridgelux available,







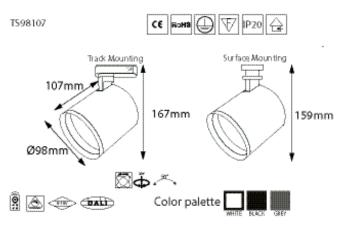


Input Voltage 220-240VAC Multivoltage / 50-60Hz
Light Power SMD 9W/15W, COB 20W
Luminous flux -630lm/1050lm, -1400lm
Light Source SMD or COB
CCT 3000K, 4000K
CRI >80 CRI90, CRI97 as an option
Diffuser Lens
Beam Angle Reflector Extra wide flood, Oval flood,
Rectangle flood, Wall washer flood
Driver Built-in
Operating Temperature -25°c~+50°



TS98107 Track Spotlight and Surface Mounting

Input Voltage 220-240VAC Multivoltage / 50-60Hz
Light Power SMD 18W/30W, COB 30W
Luminous flux ~1260Im/2100Im, ~2100Im
Light Source SMD or COB
CCT 3000K, 4000K
CRI >80 CRI90, CRI97 as an option
Diffuser Lens
Beam Angle Reflector Extra wide flood, Oval flood,
Rectangle flood, Wall washer flood
Driver Built-in
Operating Temperature -25°c~+50°



ZOE SERIES

nelux architectural lighting



TS85160 Track Spotlight

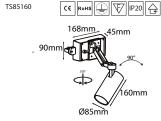
Input Voltage AC220-240V, Multivoltage Light Power 25W Luminous flux ~2410lm Light Source CREE CCT 3000K, 4000K CRI 80 as standard, CRI90, 95, 97 Beam Angle Reflector 15°, 30°, 45° Driver, Khun, Xz, Philips other options available Dimmable 0-10V, Triac , Dali as an option

TS70145 Track Spotlight

Input Voltage AC220-240V, Multivoltage Light Power 18W Luminous flux ~1755lm Light Source CREE CCT 3000K, 4000K CRI 80 as standard, CRI90, 95, 97 Beam Angle Reflector 15°, 30°, 45° Driver, Khun, Xz, Philips other options available Dimmable 0-10V, Triac , Dali as an option

TS70145 C€ RoHS → P20 → 168mm 45mm

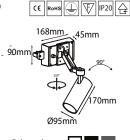
Color palette





TS95170 Track Spotlight

Input Voltage AC220-240V, Multivoltage Light Power 33W Luminous flux ~3490lm Light Source CREE CCT 3000K, 4000K CRI 80 as standard, CRI90, 95, 97 Beam Angle Reflector 15°, 30°, 45° Driver, Khun, Xz, Philips other options available Dimmable 0-10V, Triac, Dali as an option



TS95170

TS85104



C€ RoHS P20 ←

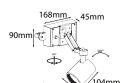


TS95112 Track Spotlight

Input Voltage AC220-240V, Multivoltage Light Power 25W Luminous flux ~2610lm Light Source CREE CCT 3000K, 4000K CRI 80 as standard, CRI90, 95, 97 Beam Angle Reflector 15°, 30°, 40°, 55° Driver, Khun, Xz, Philips other options available Dimmable 0-10V, Triac, Dali as an option

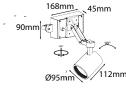
TS85104 Track Spotlight

Input Voltage AC220-240V, Multivoltage Light Power 18W Luminous flux ~1755lm Light Source CREE CCT 3000K, 4000K CRI 80 as standard, CRI90, 95, 97 Beam Angle Reflector 12°, 24°, 45°, 55° Driver, Khun, Xz, Philips other options available Dimmable 0-10V, Triac , Dali as an option



104mm Ø85mm Color palette

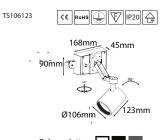






TS106123 Track Spotlight

Input Voltage AC220-240V, Multivoltage Light Power 33W Luminous flux ~3490lm Light Source CREE CCT 3000K, 4000K CRI 80 as standard, CRI90, 95, 97 Beam Angle Reflector 12°, 30°, 45°, 60° Driver, Khun, Xz, Philips other options available Dimmable 0-10V, Triac , Dali as an option





FOSO SERIES

TS6075 Track Spotlight

Input Voltage 110-240VAC,220-240VAC / 50-60Hz Light Power 4W, 8W Luminous flux >80lm/W PMMA Lens Light Source AC COB Seoul semiconductor CCT 2700K, 3000K, 4000K CRI >80 Beam Angle Reflector 24°, 37° Driver PF0.9 Uout 36DVC lout 200mA

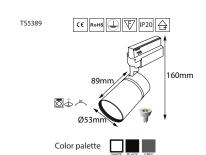
Operating Temperature -25°c~+50°



nelux architectural lighting







Model COSI TS5389

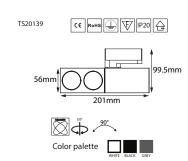
Input Voltage 110-240VAC, 220-240VAC /50-60Hz Power Max 7W GU10 Light Source led Lamp GU10 Beam angle depending on lamp GU10 ° CCT 3000K,4000K, 5000K Light Efficiency Im depending on lamp GU10 CRI >80 Operating Temperature -25°c~+50°c

COSI SERIES



TS20139 Track Spotlight 3 phase Track

Input Voltage 220-240VAC Multivoltage / 50-60Hz
Light Power 15W
Luminous flux ~900lm
Light Source 6pcs OSRAM SMD
CCT 3000K, 4000K
CRI >80 CRI >80 CRI >90
Diffuser Spot, Flood, Wide flood and oval, rectangle, wallwasher
Beam Angle Reflector 15°, 24°, 36°
Driver Built-in
Operating Temperature -25°c~+50°









BELLA SERIES

nelux architectural lighting

TS65105 Track Spotlight

Input Voltage 220-240VAC Multivoltage / 50-60Hz Light Power 15W Luminous flux ~1350Im Light Source COB Citizen CCT 2700K, 3000K, 4000K CRI >80 Diffuser Lens+Reflector Beam Angle Reflector 15°, 24°, 38°

Driver Built-in

Operating Temperature -25°c~+50°

TS75145 Track Spotlight

Input Voltage 220-240VAC Multivoltage / 50-60Hz Light Power 25W Luminous flux ~2250Im Light Source COB Citizen CCT 2700K, 3000K, 4000K CRI >80 Diffuser Lens+Reflector Beam Angle Reflector 15°, 24°, 38° Driver Built-in Operating Temperature -25°c~+50°

TS85165 Track Spotlight

Input Voltage 220-240VAC Multivoltage / 50-60Hz Light Power 35W Luminous flux ~3150lm Light Source COB Citizen CCT 2700K, 3000K, 4000K CRI >80 CRI90, CRI97 as an option Diffuser Lens+Reflector Beam Angle Reflector 15°, 24°, 38° Driver Built-in Operating Temperature -25°c~+50°

TS95195 Track Spotlight

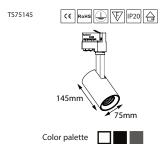
Input Voltage 220-240VAC Multivoltage / 50-60Hz Light Power 45W Luminous flux ~4050lm Light Source COB Citizen CCT 2700K, 3000K, 4000K CRI >80 CRI90, CRI97 as an option Diffuser Lens+Reflector Beam Angle Reflector 15°, 24°, 38° Driver Built-in Operating Temperature -25°c~+50°

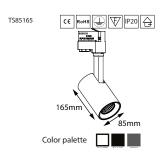
TS65185 Track Spotlight

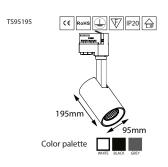
Input Voltage 220-240VAC Multivoltage / 50-60Hz Light Power 30W Luminous flux ~2450Im Light Source Khun COB CCT 2700K, 3000K, 4000K CRI >80 CRI99, CRI97 as an option Diffuser Lens+Reflector Beam Angle Reflector 15°, 24°, 36° Driver Built-in XZ KHUN non-dimmable

Operating Temperature -25°c~+50°

















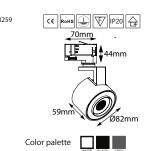


HOFF SERIES

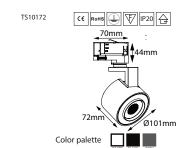


TS8259 Track Spotlight

Input Voltage 220-240VAC Multivoltage / 50-60Hz Light Power 10W Luminous flux ~900Im Light Source COB Citizen CCT 2700K, 3000K, 4000K CRI >80 CRI90, CRI97 as an option Diffuser Lens+Reflector Beam Angle Reflector 15°, 24°, 36° Driver Built-in Operating Temperature -25°c~+50°







TS10172 Track Spotlight

Input Voltage 220-240VAC Multivoltage / 50-60Hz
Light Power 20W
Luminous flux ~1800Im
Light Source COB Citizen
CCT 2700K, 3000K, 4000K
CRI >80 CRI90, CRI97 as an option
Diffuser Lens+Reflector
Beam Angle Reflector 15°, 24°, 36°
Driver Built-in
Operating Temperature -25°c~+50°



Track Spot light, series Hoff reference TS85165 35W, ~3150lm

CIRCLE SERIES

nelux architectural lighting





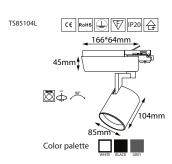
Model LINO TS85104R

Input Voltage 110-240VAC, 220-240VAC /50-60Hz Power 20W,28W Light Source led Lamp Led COB Cree Beam angle 12°, 24°, 45°, 55° CCT 3000K,4000K, 5000K Light Efficiency ~1800lm, ~2500lm CRI >85 CRI>90. Gear box driver, Philips, HEP Operating Temperature -25°c~+50°c High efficiency led lens,luminous efficiency >91% Accessories Barndoors, anti-glare ring, honey comb

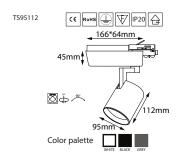


Model LINO TS85104L

Input Voltage 110-240VAC, 220-240VAC /50-60Hz
Power 20W,28W
Light Source led Lamp Led COB Cree
Beam angle 12°, 25°, 36°
CCT 3000K,4000K, 5000K
Light Efficiency ~1800lm, ~2500lm
CRI >85 CRI>90.
Gear box driver, Philips, HEP
Operating Temperature -25°c~+50°c
High efficiency led lens,luminous efficiency >91%
Accessories Barndoors, anti-glare ring, honey comb







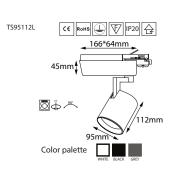
Model LINO TS95112

Input Voltage 110-240VAC, 220-240VAC /50-60Hz
Power 28W,35W
Light Source led Lamp Led COB Cree
Beam angle 20°, 24°,30°, 40°, 55°
CCT 3000K,4000K, 5000K
Light Efficiency ~2380lm, ~3000lm
CRI >85 CRI>90.
Gear box driver, Philips, HEP
Operating Temperature -25°c~+50°c
High efficiency led lens,luminous efficiency >91%
Accessories Barndoors, anti-glare ring, honey comb



Model LINO TS95112L

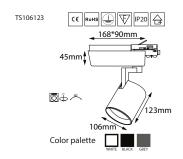
Input Voltage 110-240VAC, 220-240VAC /50-60Hz Power 28W,35W Light Source led Lamp Led COB Cree Beam angle 15°,24°,36° CCT 3000K,4000K, 5000K Light Efficiency ~2700lm, ~3300lm CRI >85 CRI>90. Gear box driver, Philips, HEP Operating Temperature -25°c~+50°c High efficiency led lens,luminous efficiency >91% Accessories Barndoors, anti-glare ring, honey comb



LINO SERIES

nelux architectural lighting





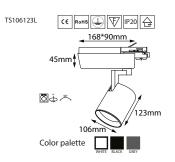
Model LINO TS106123

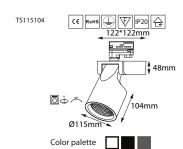
Input Voltage 110-240VAC, 220-240VAC /50-60Hz Power 28W,35W
Light Source led Lamp Led COB Cree
Beam angle 15°,30°,45°,60°
CCT 3000K,4000K, 5000K
Light Efficiency ~2350lm, ~3100lm
CRI >85 CRI>90.
Gear box driver, Philips, HEP
Operating Temperature -25°c~+50°c
High efficiency led lens,luminous efficiency >91%
Accessories Barndoors, anti-glare ring, honey comb



Model LINO TS106123L

Input Voltage 110-240VAC, 220-240VAC /50-60Hz Power 28W,35W
Light Source led Lamp Led COB Cree
Beam angle 12°, 24°, 36°
CCT 3000K,4000K, 5000K
Light Efficiency ~2650lm, ~3300lm
CRI >85 CRI>90.
Gear box driver, Phillips, HEP
Operating Temperature -25°c~+50°C
High efficiency led lens,luminous efficiency >91%
Accessories Barndoors, anti-glare ring, honey comb





Model ROME TS115104

Input Voltage 110-240VAC, 220-240VAC /50-60Hz Power 28W,35W
Light Source led Lamp Led COB Cree
Beam angle 15°,30°,45°,60°
CCT 3000K,4000K, 5000K
Light Efficiency ~2400lm, ~3200lm
CRI >85 CRI >90.
Gear box driver, Phillips, HEP
Operating Temperature -25°c~+50°c
High efficiency led lens,luminous efficiency >91%
Accessories Barndoors, anti-glare ring, honey comb



ROME SERIES



Model BEACON TS125125

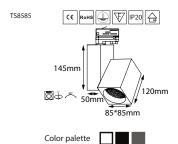
Input Voltage 110-240VAC, 220-240VAC /50-60Hz Power 28W,35W Light Source led Lamp Led COB Cree Beam angle 12°, 24°, 36° CCT 3000K,4000K, 5000K Light Efficiency ~2500lm, ~3200lm CRI >85 CRI>90. Gear box driver, Philips, HEP Operating Temperature -25°c~+50°c High efficiency led lens,luminous efficiency >91% Accessories Barndoors, anti-glare ring, honey comb



BEACON SERIES

nelux architectural lighting



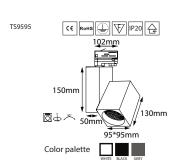


Model TRIX TS8585

Input Voltage 110-240VAC, 220-240VAC /50-60Hz Power 28W Light Source led Lamp Led COB Cree Beam angle 12°, 24°, 36° CCT 3000K, 4000K, 5000K Light Efficiency ~2450Im CRI >85 CRI>90. Gear box driver, Philips, HEP Operating Temperature -25°c~+50°c High efficiency AL.Anodized Specular Silver Reflector

Model TRIX TS9595

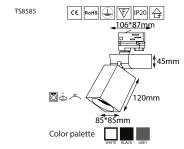
Input Voltage 110-240VAC, 220-240VAC /50-60Hz Power 35W Light Source led Lamp Led COB Cree Beam angle 12°, 24°, 36° CCT 3000K,4000K, 5000K Light Efficiency ~3100Im CRI >85 CRI>90. Gear box driver, Philips, HEP Operating Temperature -25°c~+50°c High efficiency AL.Anodized Specular Silver Reflector





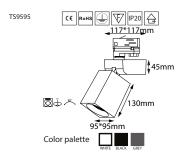
TRIX SERIES





Model VENICE TS8585

Input Voltage 110-240VAC, 220-240VAC /50-60Hz
Power 28W
Light Source led Lamp Led COB Cree
Beam angle 15°, 30°, 45°, 55°
CCT 3000K,4000K, 5000K
Light Efficiency ~2450Im
CRI >85 CRI>90.
Gear box driver, Philips, HEP
Operating Temperature -25°c~+50°c
High efficiency Al.Anodized Specular Silver Reflector



Model VENICE TS9595

Input Voltage 110-240VAC, 220-240VAC /50-60Hz
Power 35W
Light Source led Lamp Led COB Cree
Beam angle 20°, 24°, 30°, 40°, 55°
CCT 3000K,4000K, 5000K
Light Efficiency ~3100Im
CRI >85 CRI>90.
Gear box driver, Philips, HEP
Operating Temperature -25°c~+50°c
High efficiency Al.Anodized Specular Silver Reflector



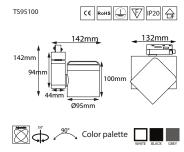
VENICE SERIES

nl

TS95100 Track Spotlight

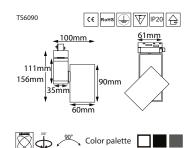
Input Voltage 220-240VAC Multivoltage / 50-60Hz Light Power 11W Luminous flux ~900Im Light Source CREE COB CCT 2700K, 3000K, 4000K, 5000K CRI >80 CRI>90

Optical components lens, ring color or honey-comb as an option Beam Angle Reflector 18°, 24°, 36°, 60° Driver Built-in constant current Operating Temperature -25°c~+50°



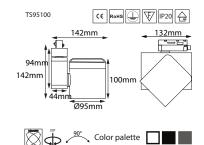
nelux architectural lighting





TS6090 Track Spotlight

Input Voltage 220-240VAC Multivoltage / 50-60Hz
Light Power 11W
Luminous flux -900Im
Light Source CREE COB
CCT 2700K, 3000K, 4000K, 5000K
CRI >80 CRI+90
Optical components, lens, ring color or honey-comb as an option
Beam Angle Reflector 18°, 24°, 36°, 60°
Driver Built-in constant current DC300mA
Operating Temperature -25°c~+50°

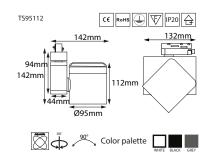


TS95100 Track Spotlight

Input Voltage 220-240VAC Multivoltage / 50-60Hz Light Power 16W Luminous flux ~1350Im Light Source CREE COB CCT 2700K, 3000K, 4000K, 5000K CRI >80 CRI>90 Optical components Lens and honey comb Beam Angle Reflector 12°, 24°, 36° Driver Built-in constant current DC450mA Operating Temperature ~25°C~+50°

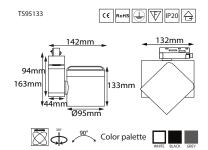






TS95112 Track Spotlight

Input Voltage 220-240VAC Multivoltage / 50-60Hz Light Power 25W Luminous flux ~2200Im Light Source CREE COB CCT 2700K, 3000K, 4000K, 5000K CRI >80 CRI>80 Optical components Lens and honey comb Beam Angle Reflector 15°, 24°, 36° Driver Built-in constant current DC700mA 36V Operating Temperature ~25°c~+50°



TS95133 Track Spotlight

Input Voltage 220-240VAC Multivoltage / 50-60Hz Light Power 32W Luminous flux ~2900Im Light Source CREE COB CCT 2700K, 3000K, 4000K, 5000K CRI >80 CRI>90 Optical components Lens and honey comb Beam Angle Reflector 20°, 30°, 40° Driver Built-in constant current DC900mA 36V Operating Temperature -25°c~+50°



VANZO SERIES





Color palette WHITE BLACK GREY

TS111155 Track Spotlight

Input Voltage 220-240VAC Multivoltage / 50-60Hz Light Power 11W Luminous flux ~840Im Light Source OSRAM SMT led CCT 2700K, 3000K, 4000K, 5000K CRI >80 Optical components Lens and honey comb Beam Angle Reflector 90° Driver Built-in constant current DC300mA 36V Operating Temperature -25°c~+50°





TS300110 Track Spotlight

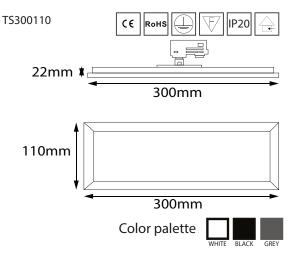
Input Voltage 100-240VAC/ 50-60Hz
Light Power 20W
Luminous flux ~1500Im
Light Source SAMSUNG

CCT 3000K, 4000K, 5000K CRI >80

Optical components LGP

Beam Angle Reflector 90° Driver Built-in constant current

Operating Temperature -25°c~+50°



FLY SERIES